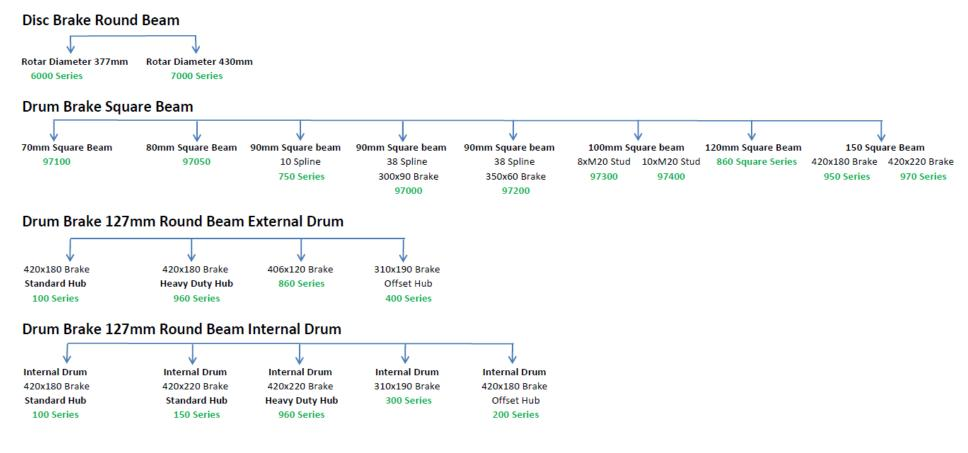


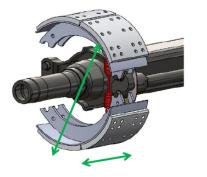
How do you identify an axle if the serial plate is gone?

Use the below table to identify your axle based on the axle beam size, brake size and hub type.






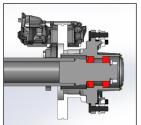





Brake Size : Diameter of Brake x Brake Width in Millimeters Eg 420x180. Brake Diameter 420mm, Brake Width 180mm



Heavy Duty 420x180 Hub on the Left Standard 420x180 Hub on the right 61278 Twin bearing hub with 61296 Twin Bearing



61492 Offset hub with 61264/61265 Bearing



Docoo

8

0007

arco.

Standard hub the wheel mounting face is between the bearings

Offset hub the wheel mounting face is offset from the centreline of the bearings

www.granningaxles.ie